

NIT ISLAMIC EQUITY FUND



FUND MANAGER REPORT - May 2016

The objective of the Fund is to provide investors with long term capital growth from an actively managed portfolio of Shariah Compliant listed equities.

Profile of Investment Managers

NIT-IEF Objective

National Investment Trust Ltd. (NITL) is the first and the largest Asset Management Company of Pakistan, formed in 1962.With the recent launch of 2 new Funds namely NIT Pension Fund & NIT Islamic Pension Fund the size of total Funds under management by NITL is approximately Rs. 92 billion as of May 31, 2016. The family of Funds of NIT comprises of 9 funds including 4 equity Funds 2 fixed income nature Funds, 1, Money Market Fund, 1 conventional Pension Fund and 1 Islamic Pension Fund . NIT's tally of nationwide branches is 23, no other Mutual Fund in Pakistan has such a vast network of nationwide branches. Further to cater to the matters relating to investments in NIT and day to day inquiries/issues of its unit holders, a state of the art Investors' Facilitation Centre is also in place. The Board of Directors of NTL consists of representatives of leading financial institutions, prominent industrialists and nominee of Govt. of Pakistan. The Company has been assigned an Asset Manager rating of "AM2" by PACRA, which reflects the company's very strong capacity to manage the risks inherent in the asset management business and the asset manager meets very high investment management industry standard: and benchmarks. All Investment decisions are taken by the Investment Committee of NITL.

Fund's Information					
Fund Type	Open-End	Trustee	Central Depository Company		
Category	Islamic Equity	Auditors	KPMG Taseer Hadi & Co.		
Launch Date	18th May 2015	Pricing Mechanism	Forward Pricing		
Management Fee	2.00%	Dealing Days*	Daily (Monday to Friday)		
Front End Load	2.00%	Valuation Days*	Daily (Monday to Friday)		
Back End Load	0.00%	AMC Rating	AM2 (PACRA) (14-04-2015)		
Benchmark	KMI-30	Risk Profile	Moderate / High		
Par Value	PKR 10.00	Fund Manager	Wasim Akram		
Minimum Investment	PKR 5,000	Cutt-off timing	9.00 AM to 3.30 PM (Mon to Fri)		

*except public holiday **

Fund Commentary & Performance Review

The benchmark KMI-30 gained 4.51% during the month of May, 2016. The market continued to derive its strength from the rallying oil prices (WTI up 6.6%MoM) and upcoming decision regarding MSCI-EM reclassification. In tandem, average volumes also inched higher to stand at 274mn shares as compared to 235mn shares in Apr'16. Foreigners were net buyers during the month with purchases of USD 3.6 million worth of stocks. SBP's monetary policy also came as a surprise with discount rate slashed by 25 bps from 6.0 % to 5.75 %. SBP stated in its policy that Headline CPI inflation, despite its continuous increase on Year-on-Year (YoY) basis, would remain below its FY16 annual average target of 6 %. Real GDP growth is set to exceed its FY15 outcome of 4.2 %. Foreign exchange reserves are expected to remain on a comfortable level.

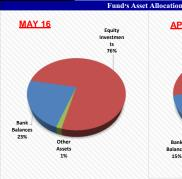
NIT IEF posted a return of 3.42% for the month of May, 2016 as against a benchmark return of 4.51% showing an under performance of 1.09%.

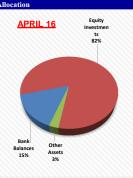
Future Outlook

Future direction of the market will remain contingent on the outcome of MSCI Annual Review 2016 and Federal Budget 2016-17 to be presented on June 3rd 2016.

	NIT-IEF	KMI-30
May 31, 2016	3.42%	4.51%
Since Inception	5.70%	16.90%
YTD	2.92%	10.46%
5 yrs	N/A	N/A
Leverage	Nil	


Fund Returns





Technical Information 31-05-2016			
Net Assets NIT-IEF (PKR Million)	4,870		
Nav per Unit NIT-IEF (PKR)	10.57		
Top Ten Holdings			
(A 0) STE (I A (A			

Top Ten Holdings				
(As % of Total Assets)				
Fauji Fertilizer Co. Ltd.	6.04%			
Pakistan State Oil	5.45%			
Engro Corporation Limited	5.27%			
DG Khan Cement	5.26%			
HUB Power Company Limited	4.69%			
Lucky Cement	4.42%			
Engro Foods	3.67%			
Engro Fertilizer	3.38%			
Fauji Cement Company Limited	3.21%			
Pakistan Oilfields Ltd.				
WWF Disclosure:				



The Scheme has maintained provisions against Workers' Welfare Fund's liability to the tune of Rs. 134,000, if the same were not made the NAV per unit/ year to date return of th Scheme would be higher by Rs. 0.00/ 0.00%. For details investors are advised to read the latest Financial Statement of the Scheme.

N/A

Members of the Investment Committee Shahid Ghaffar - Managing Director Manzoor Ahmed - Chief Opertaing Officer S. Zubair Ahmed - Controller of Branches Amir Amin - Head of Finance M. Imran Rafiq, CFA - Head of Research Shahid Anwer - Head of MD's Sectt. & Personnel Raza Abbas Jaffery - Head of Trading Adamjee Yakoob- Head of Compliance Ammar Habib - Manager / Incharge Risk Mngmnt Wasim Akram -Fund Manager

MUFAP's Recommended Format.

Disclaimer: This publication is for informational purposes only and nothing herein should be construed as a solicitation, recommendation or an offer to buy or sell any fund. All Investments in Mutual Funds are subject to Market Risks. . Past performance is not necessarily indicative of future results. Please read the Offering Document to understand the investment policies and risks involved.